Essen Speciality Films Limited

Formerly known as **Essen Speciality Films Private Limited** Regd. Office Phone

Rega. Office Survey No. 192, Plot No. A, Industrial Area, behind Orchev Pharma Vill : Veraval (Shapar),

E-mail Website CIN +91-98253-12701 info@essenspeciality.com www.essenspeciality.com U24224GJ2002PLC041119



August 06, 2023

To,

Dist: Rajkot - 360 024

National Stock Exchange of India Limited

The Listing Department Exchange Plaza, C-1, Block - G, Bandra-Kurla Complex, Bandra (East), Mumbai - 400 051

NSE Symbol: ESFL

Subject: Outcome of Analyst/ Investors/ HNI Meet and submission of Presentation Reference: Regulation 30 of the Securities and Exchange Board of India (Listing

Obligations and Disclosure Requirements) Regulations, 2015 ("SEBI Listing

Regulations")

Dear Sir/ Madam,

With reference to the captioned subject and pursuant to Regulation 30(6) of SEBI Listing Regulations and in furtherance of Intimation dated August 01, 2023, we inform you that more than 50 Analyst/ Investors/ HNI participated in the Meeting held on August 06 2023. The said meeting commenced at 10:30 a.m. and concluded around 11:45 a.m.

Presentation made in Investors Meeting held on August 06, 2023 is enclosed herewith and the same shall also be available on the website of the Company at https://www.essenspeciality.com/investorszone.html.

We request you to kindly take the above information on Record.

Thanking You.

Yours Faithfully,

For, ESSEN SPECIALITY FILMS LIMITED

Pallav K. Doshi Chairman and Whole-time Director DIN: 02542047




www.essenspeciality.com

About Us

We started out as a small family business with a single product line in 2002 as a contract manufacturer for the world's largest Home Furnishing Retailer.

Backed by 35+ years of rich machine manufacturing experience of Rajoo Engineers Ltd, we have since then grown into a company that is supplying products to numerous Fortune 500 Retailers and OEMs across 24 countries.





Core Team



Pallav Doshi

MANAGING DIRECTOR

B.Tech - Electronics
Engineering with
Nanotechnology from
University of York, UK. He
holds cross functional
expertise in New Product
Development and
Manufacturing Operations.



J T Jhalavadia cfo

Has 50 years of experience in the field of Banking & Finance and Plastic Capital Goods and Plastics

Processing Industry.



Ankit Shah

BUSINESS STRATEGIST

Has 9 years of experience
working with North
American Big Box Retailers
like Home Depot, Walmart,
Menards.



Dharmendra Rathore
BUSINESS DEVELOPMENT

HEAD

With over 10 years of experience working with international manufacturers and 15+ years of experience at IKEA.



Vijay Kolhe

AGM OPERATIONS

Vijay has been an integral part of the Essen family for the past 15 years. He has MBA in production and has seen the company grow from one product line to 6 today

Our Milestones so far



2002 2007 2008 2006 2013 Introduced Factory Sustainability Rajoo Group Recognition Food-Grade Expansion Initiative establishes Supplier of safe printed Added 15,000 15,000 sq.mtr **ESSEN** the Year by PP Placemats. for Solar Speciality Square meter. IKEA. Plant Films Pvt. Ltd. 2019 2018 2017 2015 2014 New New Factory **PEVA Table** 6-Axis Technique Technique Expansion Cover & Robotic Compression -Injection Added 5,000 Non-Woven Assembly line Molding for Moulding for Square meter Backed Table with vision **EVA Cross-Artificial Plants** Cover. guided Linking Foam & Flowers 2021 2019 2020 2021 2022 Became the Introduced Became the In Pandemic 100% 3rd Largest TVOC compliant 2nd Largest expanded Recycled Manufacturer-**EVA Foam** Manufacturer-Exports into **Artificial** of PEVA Puzzle Mats of Non-Oceania, EU, Flowers & **Shower Curtains** for Kid's from Adhesive Shelf & NA markets Scented Bath & Liners in world. 0+ Years. Liners in world. **Curtains**



To Whom We Serve Globally

































Compliances























Unique Proposition









1

2

3

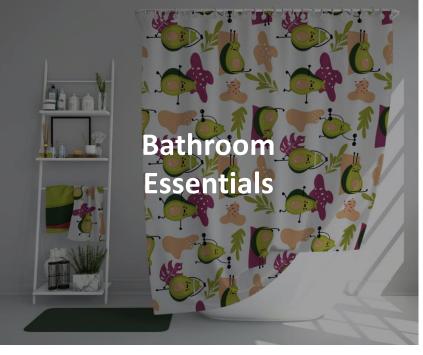
4

ISO 9001:2015 Certified, a
fully integrated,
sustainable &
technologically advanced
manufacturing unit with
the Total Installed Capacity
– 9450 (MTPA)

Exporting to 24 Countries owing to the quality of our products. Our products are retailed at some of the most recognized and reputed International Retailers.

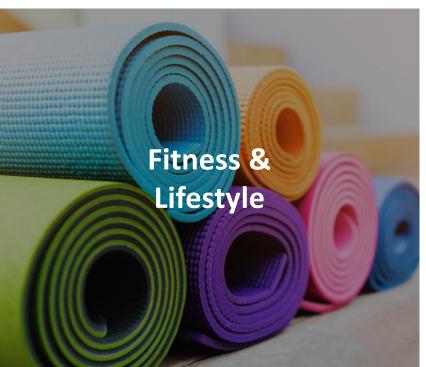
20+ Years plastic processing expertise. All of our customers trust our solid brand and manufacturing practices. We constantly expand & value enduring relationships.


Catering to the market in 6 Categories - Bath Area, Kitchen & Dinning, Home Décor, Storage and Organization, Fitness & Lifestyle, Outdoor & Utility and other customized products



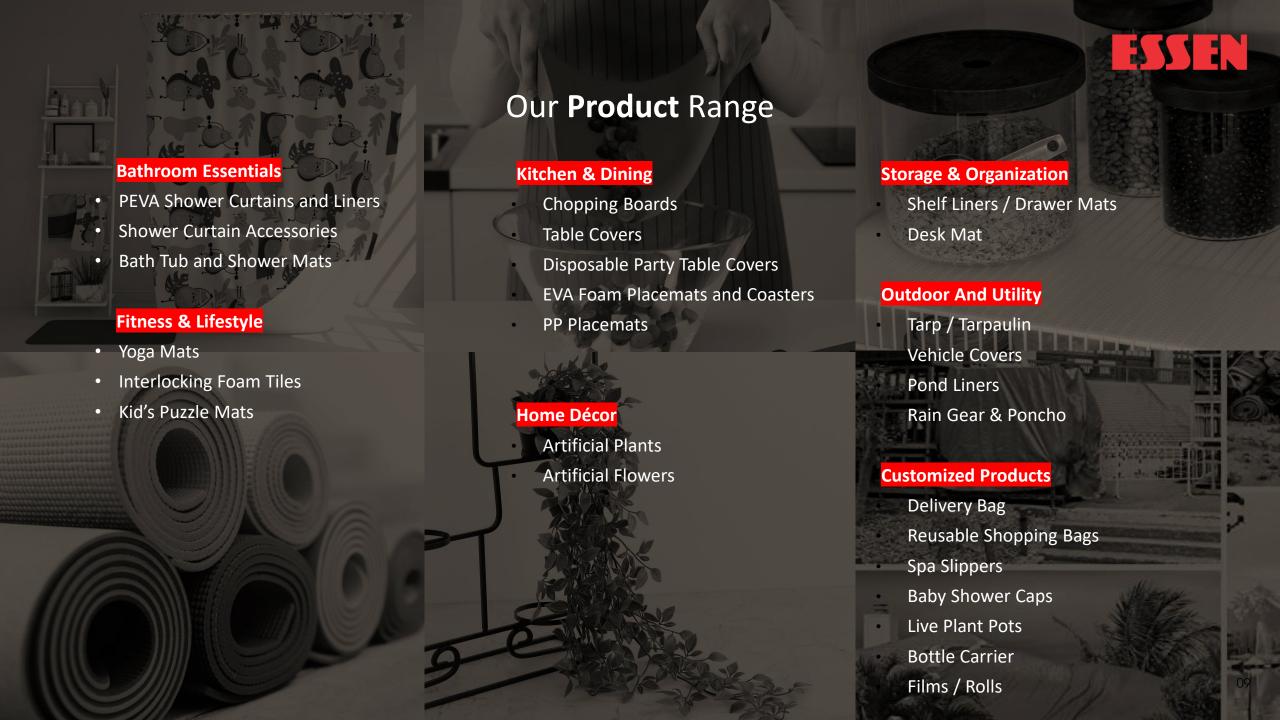










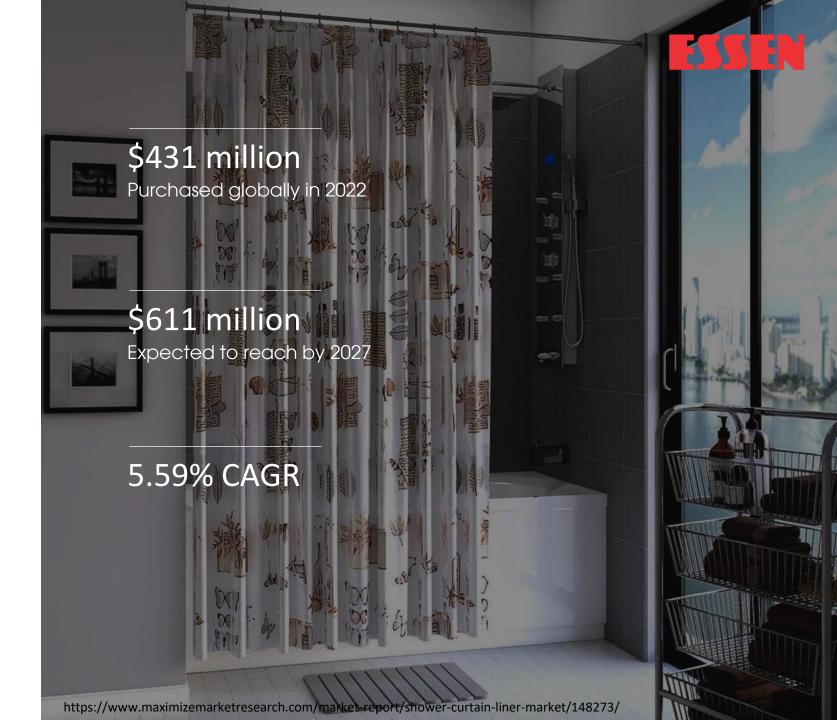


SHOWER CURTAIN

Market Summary (EU + NA)

Major Shower Curtain Retailers

- ✓ Inter IKEA Holding BV
- ✓ The Home Depot Inc.
- ✓ Walmart Inc.
- ✓ Kroger
- ☐ Lowe's Companies Inc.
- ☐ Target Corp.



ARTIFICIAL PLANTS & FLOWERS

Market Summary (EU + NA)

Major Artificial Plants & Flowers Retailers

- ✓ Inter IKEA Holding BV 10% market share in this retailer's total market
- ☐ Target Corp.
- □ Walmart Inc.
- o Hobby Lobby
- Michael's
- Nearly Natural



YOGA MATS

Market Summary (EU + NA)

Major Yoga Mat Retailers

- ✓ Kmart Australia
- □ Walmart Inc.
- o Lululemon Inc
- o Gaiam Inc.
- o Target Corp.
- o Aldi
- Decathlon

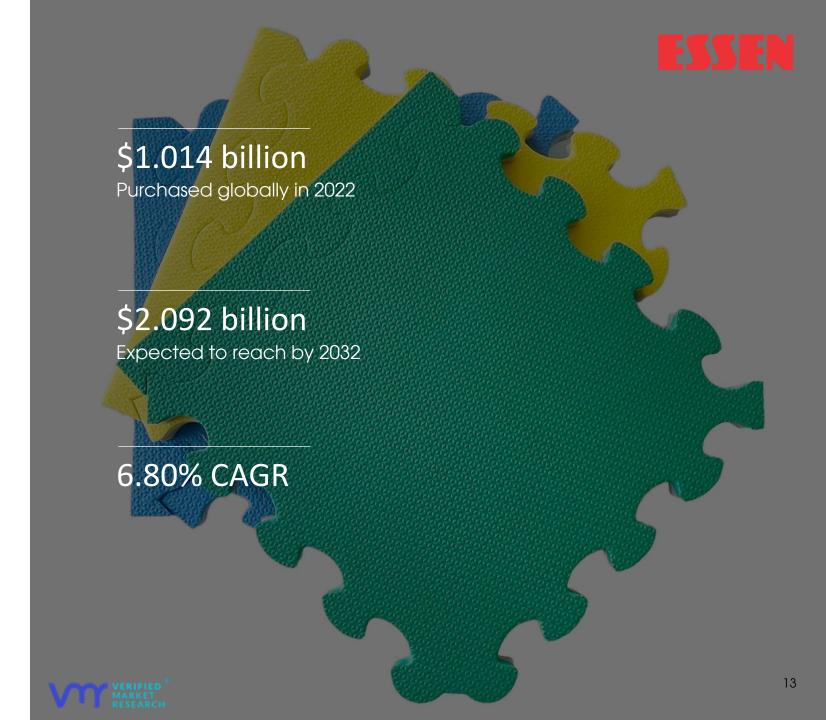


INTERLOCKING FOAM TILES

Market Summary (EU + NA)

Major Interlocking Foam Tiles Retailers

- ✓ Inter IKEA Holding BV 100% market share in this retailer's total market
- □ Walmart Inc.
- □ 99 cents only
- o Home Depot
- o Aldi
- Target Corp.
- o Lowe's Companies Inc.
- Decathlon





Our Competitive Strengths

One of the very few companies in India who are compliant with numerous Indian and International Compliances



We use **compression moulding** techniques to manufacture **Food-Grade Safe EVA Foam**



One of the few companies in the world who manufactures TVOC-complaint Kid's Puzzle Mats as per numerous European and North America standards



We are the world's second largest manufacturer of Non-Adhesive Shelf Liners

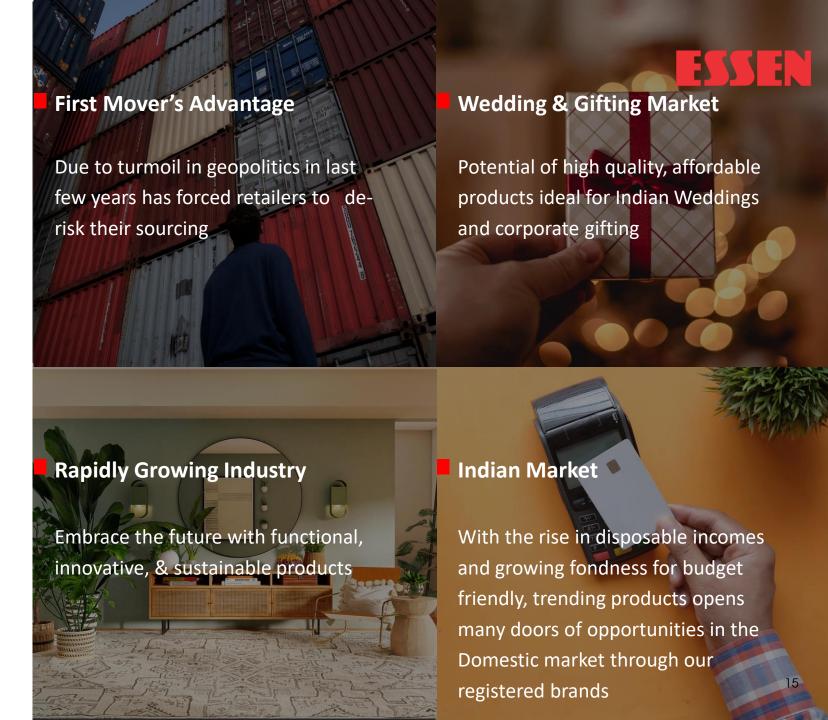


Diverse range of channels to cater to the needs of multinational retailers, distributors, and the e-commerce sector



We are the world's third largest manufacturer of PEVA Shower Curtain & Liners

Growth Drivers



Multiple Strategies for a long-term growth





scale

Increased **Capacity and** maximize economies of







Strengthen our marketing network



Expand our existing product portfolio



Operational excellence through efficiency







Financials



Our Financials

Particulars (Rs. in lakhs)	Year Ended on March 31, 2021	Year Ended on March 31, 2022	Year Ended on March 31, 2023
Revenue		,	
Domestic Sales	712.13	2,278.18	3,027.51
Export Sales	8,865.57	9,465.40	8,833.67
Other Income	103.08	113.59	186.91
Gross Income	9,680.78	11,857.17	12,048.09
Expenses			
Total Consumption	5,657.06	7,962.03	7,344.46
Employee Benefit	966.38	1,308.46	1,273.08
Finance Cost	89.71	271.02	261.52
Depreciation/Amortization and			
Depletion	625.07	394.69	374.32
Other Expenses	1,106.97	1,234.04	1,362.89
Total Expenses	8,445.19	11,170.24	10,616.28
Profit			
Profit before Tax	1,235.59	686.93	1,431.81
Tax Expenses	321.87	170.04	94.58
Profit after Tax	913.72	516.89	1,337.23

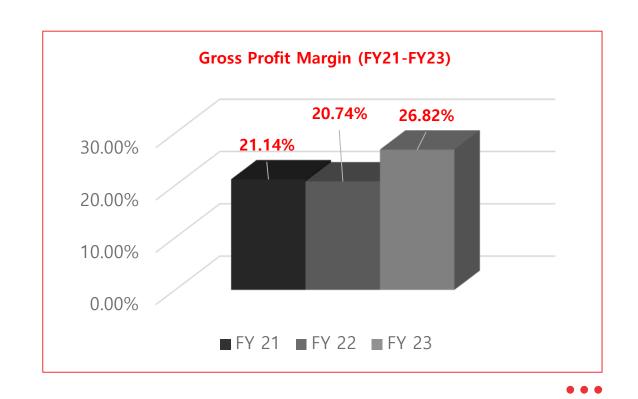
Balance Sheet

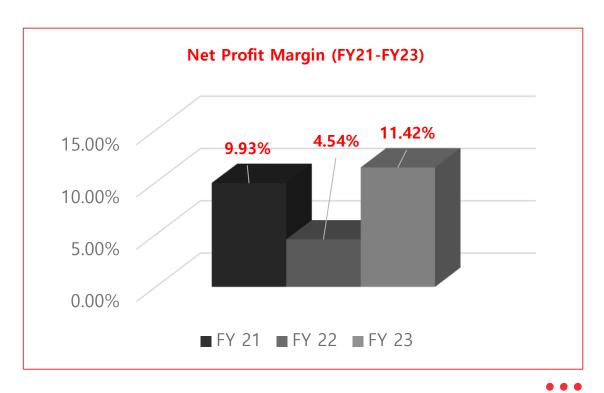
Particulars	31-Mar-21	31-Mar-22	31-Mar-23	
(Rs. in lakhs)	20-21	21-22	22-23	
Liabilities				
Short-term borrowings from banks	1,541.36	2,229.10	332.98	
Sundry creditors	715.94	659.50	1,026.01	
Average creditors	398.57	687.72	842.75	
Short-term borrowings from others	1,459.93	1,340.99	1,128.54	
Other current liabilities	, 247.19	234.85	404.58	
Total current liabilities	3,248.48	3,804.93	1,866.10	
Total term liabilities	484.01	829.69	542.83	
Total outside liabilities	3,732.49	4,634.62	2,408.93	
Total liabilities	10,440.25	11,859.27	10,970.82	
	·	·		
Assets				
Cash, bank & investments	1,056.58	405.60	535.25	
Receivables-other than export	245.37	233.46	245.13	
Receivables-export	1,178.66	1,206.98	1,445.02	
Total Receivables	1,424.03	1,440.44	1,690.15	
Average receivables	1,094.51	1,432.23	1,565.29	
nventory	1,606.27	3,211.51	3,012.55	
Other current assets	2,138.11	2,219.69	1,223.91	
Total current assets	6,224.99	7,277.24	6,461.86	
Fixed assets				
Gross block	6,990.95	7,748.36	7,938.06	
Depreciation upto date	2,900.51	3,288.66	3,592.75	
Net block	4,090.44	4,459.70	4,345.31	
Total other non-current assets	123.96	121.48	162.78	
ntangible Assets	0.86	0.86	0.86	
Total assets	10,440.25	11,859.27	10,970.82	
Total Tangible Assets	10,439.39	11,858.42	10,969.95	
Net worth	6,707.76	7,224.66	8,561.89	
Tangible net worth	6,706.90	7,223.80	8,561.03	
Net working capital	2,976.51	3,472.31	4,595.76	

19

Our **Profit Margin Trends**



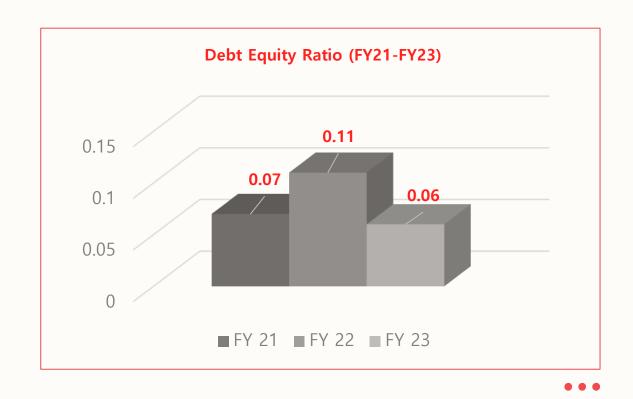


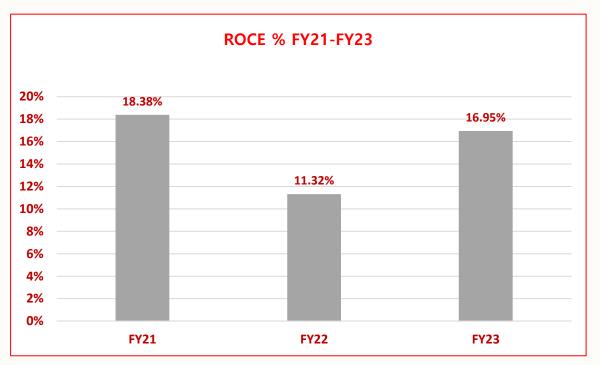


20

Solvency Ratios and ROCE







21

Objects of the Offer





Prepayment or repayment of all or a portion of certain outstanding borrowings availed

As at March 31, 2023, our total outstanding bank borrowings amounted to ₹ 657.40 lakhs, on a consolidated basis. Our Company proposes to utilise an estimated amount of up to ₹353.91 lakhs from the Net Proceeds towards pre- payment or scheduled repayment of all of ECLGS availed by our Company



Funding the working capital requirements of our Company

Our Company proposes to utilise ₹ 2900.00 lakhs from the Net Proceeds towards funding its working capital requirements in Fiscal 2024. Our Company requires additional working capital for funding future growth requirements.



General corporate purposes

The balance is proposed to be utilized for General corporate purposes: a) strategic initiatives, partnerships, joint ventures and acquisitions, b) brand building and strengthening of promotional & marketing activities and c) On-going general corporate exigencies as approved by the Board.



Offer for Sale

Our Company will not receive any proceeds from the Offer for Sale (OFS). The proceeds of the OFS shall be received by the Selling Shareholders and will not form part of the Net Proceeds. Each Selling Shareholder will be entitled to its respective portion of the proceeds of the OFS after deducting its respective proportion of the Offer expenses and relevant taxes thereon. OFS of up to 15,00,000 Equity Shares.

The Offer



Initial Public Offer (IPO) Dates: June 23 to June 27, 2023

Anchor Allotment on: June 22, 2023

Price Band: Rs. 101 to Rs 107 for per equity shares offered

IPO Size: Rs. 66.33 Crores **Lot Size:** 1,200 Equity shares

Minimum Investment Rs. 1,21,200 (Lower band) to Rs. 1,28,400 (Upper band)

Present Offer	Equity Shares Offered	Amount in Crores (Upper Band)
Total Equity Shares Offered	61,99,200	66.33
The Offer Consists of :		
Fresh Issue	46,99,200	50.28
Offer for Sale	15,00,000	16.05
Offer Reserved for		
Market Maker	3,10,800	3.33
Net offer to the Public	58,88,400	63.01
Out of which		
Anchor Investor portion	17,65,200	18.89
Allocation to Mutual Funds	58,860	0.63
Allocation excluding to Mutual fun	ds 11,18,340	11.97
Non-Institutional Portion	8,84,400	9.46
Retail Portion	20,61,600	22.06

Pre and Post-Offer Equity Shares

Outstanding prior to the Offer Outstanding after the Offer

1,60,00,000 Equity Shares of face value of Rs.10 each Up to 2,06,99,200 Equity Shares of face value Rs.10 each

THANK YOU

www.essenspeciality.com

